

# Attorney General's Quarterly Report Legal Services Provided to the

Commission on Teacher Credentialing

May 31, 2021

# **Table of Contents**

| EXECUTIVE SUMMARY1  |
|---|
| DISCUSSION2   |
| Volume of Cases2  |
| Adverse Action Cases2   |
| Judicial Review Cases 3   |
| Further Investigations3   |
| Adjudications4  |
| Hearings5   |
| Average Hours and Fees5   |
| Quarterly Hours and Fees6   |
| CONCLUSION6   |
| APPENDICES7   |
| APPENDIX A: FY 2020-21 Quarter Three—Published May 31, 20218      |
| APPENDIX B: FY 2020-21 Quarter Two—Published February 28, 2021 9  |
| APPENDIX C: FY 2020-21 Quarter One—Published November 30, 2020 10 |
| APPENDIX D: FISCAL YEAR 2019-2011                                 |
| APPENDIX E: FISCAL YEAR 2018-1912                                 |
| APPENDIX F: FISCAL YEAR 2017-1813                                 |
| APPENDIX G: Provision 6 Measures Reported14                       |
| APPENDIX H: Summary of the Adjudication Process16                 |

# Attorney General's Quarterly Report on Legal Services Provided to the Commission on Teacher Credentialing

The Office of the Attorney General submits this third quarter report for Fiscal Year 2020-21 as required by the Budget Act of 2020, Item 6360-001-0407, Provision 6—For Support of Commission on Teacher Credentialing, payable from the Teacher Credentials Fund.

#### **EXECUTIVE SUMMARY**

This quarterly report provides information required under Provision 6 for the period of January 1 through March 31, 2021, concerning the caseload for the Commission on Teacher Credentialing. The Office of the Attorney General began reporting in Fiscal Year 2017-18; this is the fifteenth quarterly report.

The goal of the Office of the Attorney General for the past three years has been to eliminate the backlog of active (unadjudicated) adverse action cases, and to adjudicate cases, on average, within one year. The Office of the Attorney General has largely eliminated the backlog and, until the advent of the COVID-19 pandemic in March 2020, was on track to adjudicate most cases within one year. The pandemic impacted this goal. For example, the Office of Administrative Hearings discontinued in-person hearings in the absence of extraordinary circumstances for the protection of health, and new procedures and technologies were implemented to conduct evidentiary hearings virtually.

This quarter shows:

- The median number of days from referral to hearing decreased from 469 days in the second quarter to 354 days in this third quarter (Figure 5).
- The median number of days from referral to adjudication decreased from 481 days in the second quarter to 403 days in this third quarter (Figure 3b).
- Ninety-nine percent of the 163 active adverse action cases remaining at the end of the current quarter were received in Fiscal Year 2018-19 or later, with only two more complicated cases received earlier (Figure 4b).
- In the third quarter of Fiscal Year 2020-21, the Attorney General's staff provided 2,253 hours of legal work related to teacher discipline matters (Figure 7a).

The appendices to this report include summaries of all required metrics for the first three quarters of Fiscal Year 2020-21, annual summaries for three previous fiscal years, Provision 6 reporting requirements, and a summary of the adjudication process for the commission's cases.

#### DISCUSSION

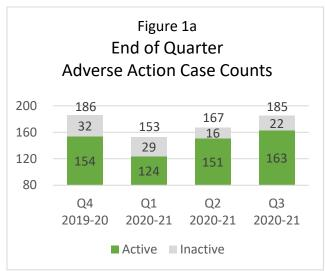
### **Volume of Cases** [Provision 6, Subdivisions (b)(1) and (b)(5)]

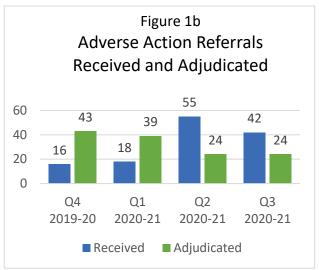
Protection of the public is the Office of the Attorney General's primary goal in representing the commission. Together, adverse action and judicial review cases comprise the discipline caseload reported herein. *Adverse actions* are the administrative disciplinary proceedings filed to deny, revoke, or suspend a credential. The action begins by filing a pleading and litigating it through an administrative hearing, prior to the commission's issuance of a final decision. *Judicial review* includes mandamus proceedings in superior and appellate courts to review the commission's administrative decisions, or other civil actions against the commission, related to the decisions it has issued. At the end of the third quarter, 185 adverse action cases and 10 judicial review cases remained at the Office of the Attorney General. All data for the third quarter are summarized in Appendix A.

#### Adverse Action Cases

Adverse action cases include those not yet adjudicated (active), and those that have been adjudicated (inactive). Adjudicated means the work of the Office of the Attorney General is complete and the case goes to the commission for its final decision. An adverse action case is *resolved* when the commission's final decision becomes effective. For a summary of the adjudication process, see Appendix H.

Figure 1a depicts adverse action case counts for the past four quarters. At the end of the third quarter, there remain 163 active and 22 inactive cases, a net increase of 18 total adverse action cases from the previous quarter. Figure 1b depicts the number of adverse action referrals received and adjudicated for the past four quarters. It shows that during the third quarter, the Office of the Attorney General received 42 adverse action referrals and adjudicated 24.



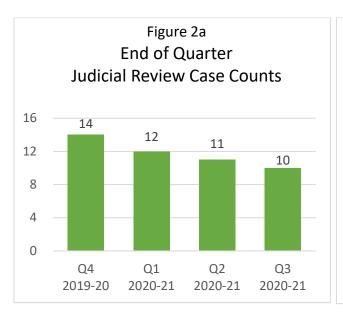


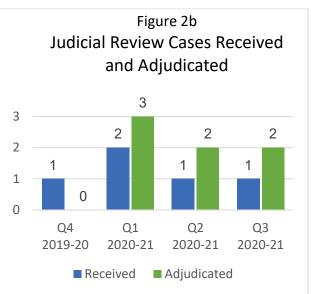
<sup>&</sup>lt;sup>1</sup> Reporting active cases more closely approximates the way the commission counts cases pending at the Office of the Attorney General, as regularly published in its reports.

#### Judicial Review Cases

A new judicial review case is opened when a respondent seeks to challenge the commission's decision and petitions for judicial review in superior court, or where the commission defends or enforces subpoenas.<sup>2</sup> At the end of the third quarter, 10 judicial review cases were pending at the Office of the Attorney General (Figure 2a). For the past four quarters, the number of judicial review cases has decreased.

Figure 2b illustrates the number of judicial review cases received and adjudicated during the most recent four quarters. During the third quarter, one judicial review case was referred to the Office of the Attorney General and two were adjudicated.





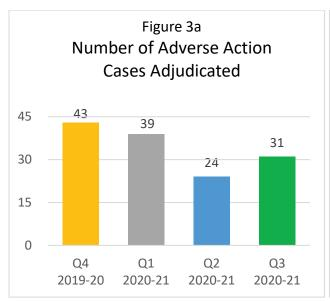
### Further Investigations [Provision 6, Subdivisions (b)(2) and (b)(3)]

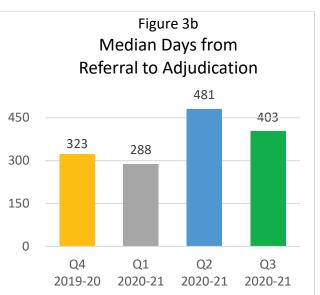
When evidence in a case is insufficient to sustain the necessary burden of proof to impose discipline, the assigned deputy attorney general may request further investigation. Nine requests for further investigation were made during the third quarter and five supplemental investigations were received (Appendix A).

<sup>&</sup>lt;sup>2</sup> Occasionally, a civil lawsuit is filed against the commission instead of a mandamus proceeding.

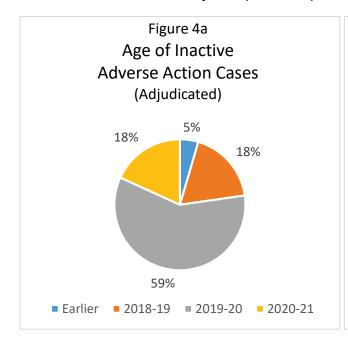
### **Adjudications** [Provision 6, Subdivision (b)(4)]

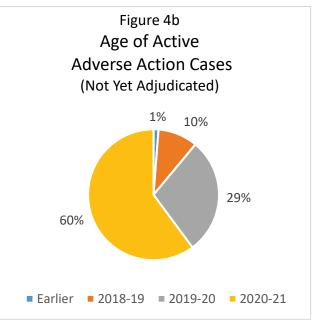
In the third reporting quarter, 31 adverse action cases were adjudicated. The average number of days for adjudication was 423; the quickest adjudication this quarter was completed in 22 days and the longest in 1,283 days (Appendix A). Figures 3a and 3b show that the number of cases adjudicated increased and the median days to adjudicate cases decreased in the third quarter.





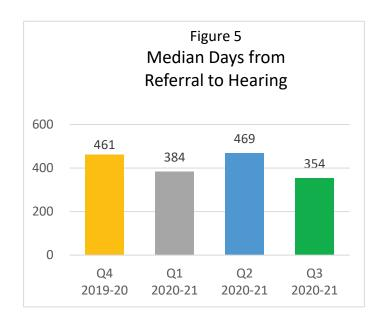
Figures 4a and 4b display the age of adverse action cases at the end of the third quarter. Eighteen of the 22 inactive cases (i.e., 82 percent) were received prior to Fiscal Year 2020-21. One hundred sixty-one active adverse action cases were received in Fiscal Year 2018-19 or later; only two (i.e., one percent), were received earlier.





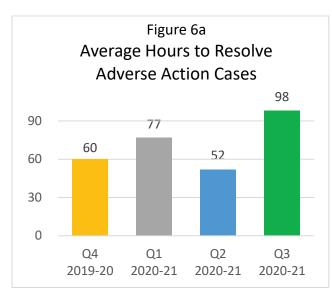
### Hearings [Provision 6, Subdivision (b)(6)]

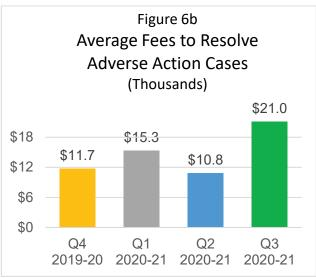
Figure 5 displays the median number of days from receipt of referral to hearing for the most recent four quarters. Three hearings commenced in the third quarter, with a median time to commence hearings of 354 days.



### Average Hours and Fees [Provision 6, Subdivision (c)]

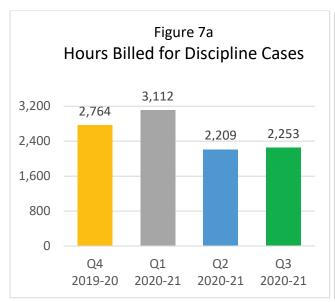
In the third quarter, an average of 98 hours were required to resolve adverse action cases and the average fees to adjudicate matters was \$21,047.

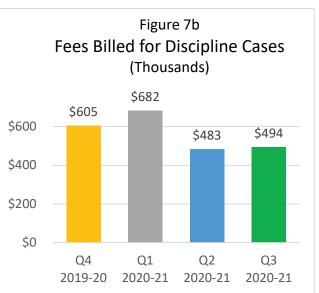




### Quarterly Hours and Fees [Provision 6, Subdivision (d)]

In the third quarter of this fiscal year, the Attorney General's staff provided 2,253 hours of legal work related to teacher discipline, including both adverse action and judicial review cases. The Office of the Attorney General billed a total of \$493,988 to the commission related to the teacher discipline caseload. Figures 7a and 7b below summarize hours and fees for the most recent four quarters.





Total hours and fees unrelated to teacher discipline matters (other cases) were 598 hours and \$130,195 in the third quarter (Appendix A).

#### CONCLUSION

This quarterly report provides information regarding the volume, time to adjudication, and cost of the legal work performed by the Office of the Attorney General for the Commission on Teacher Credentialing. We will continue to provide representation for the commission that conforms to the highest standards of the Office of the Attorney General.

This report is also available on the Attorney General's website at:

#### https://oag.ca.gov/publications

If you have questions regarding this report or would like additional information, please contact Senior Assistant Attorney General Carl Sonne at <u>carl.sonne@doj.ca.gov</u> or (619) 738-9423.

### **APPENDICES**

| APPENDIX A: FY 2020-21 Quarter Three—Published May 31, 2021    | 8  |
|--|----|
| APPENDIX B: FY 2020-21 Quarter Two—Published February 28, 2021 | 9  |
| APPENDIX C: FY 2020-21 Quarter One—Published November 30, 2020 | 10 |
| APPENDIX D: FISCAL YEAR 2019-20                                | 11 |
| APPENDIX E: FISCAL YEAR 2018-19                                | 12 |
| APPENDIX F: FISCAL YEAR 2017-18                                | 13 |
| APPENDIX G: Provision 6 Measures Reported                      | 14 |
| APPENDIX H: Summary of the Adjudication Process                | 16 |

# APPENDIX A: FY 2020-21 Quarter Three—Published May 31, 2021

| Discipline Cases at the Office of the Attorney General Provision 6, subdivisions (b)(1) and (b)(5) |      |     |     |  |  |  |
|--|------|-----|-----|--|--|--|
| Total Referrals, Active and Inactive Adverse Action Judicial Review Total                          |      |     |     |  |  |  |
| Referrals start of quarter, subdivision (b)(1)   | 167* | 11* | 178 |  |  |  |
| Referrals received during the quarter  | 42   | 1   | 43  |  |  |  |
| Referrals resolved during the quarter  | 24   | 2   | 26  |  |  |  |
| Referrals end of the quarter, subdivision (b)(5)   | 185  | 10  | 195 |  |  |  |

<sup>\*</sup> Subpoena Defense, Enforcement matters have been excluded.

| Further Investigation Requested and Received Provision 6, subdivisions (b)(2) and (b)(3) |   |  |  |
|--|---|--|--|
| Further investigation requests, subdivision (b)(2)                                       | 9 |  |  |
| Supplemental investigations received, subdivision (b)(3)                                 | 5 |  |  |

| Number of Days for Adverse Action Adjudications Provision 6, subdivision (b)(4) |  |  |  |  |  |       |
|---|--|--|--|--|--|-------|
| Minimum Maximum Mean Goal Above Goal Median Count                               |  |  |  |  |  | Count |
| 22 1,283 423 365 58 403 31  |  |  |  |  |  | 31    |

| Number of Days from Receipt of Referral to Hearing Commenced Provision 6, subdivision (b)(6) |                              |  |  |  |  |  |  |
|--|------------------------------|--|--|--|--|--|--|
| Minimum  | mum Maximum Mean Median Cour |  |  |  |  |  |  |
| 322  | 322 446 374 354 3            |  |  |  |  |  |  |

| Hours, Fees and Costs for Adverse Action Cases Provision 6, subdivisions (c)(1), (c)(2) and (c)(3) |           |           |  |  |  |  |
|--|-----------|-----------|--|--|--|--|
| Mean Median  |           |           |  |  |  |  |
| Hours per case, subdivision (c)(1)   | 98        | 60        |  |  |  |  |
| Fees per case, subdivision (c)(2)  | \$ 21,047 | \$ 12,956 |  |  |  |  |
| Costs per case, subdivision (c)(3)   |           |           |  |  |  |  |

| Total Hours and Fees – Discipline and General Litigation Cases  Provision 6, subdivisions (d)(1), (d)(2), (d)(3) and (d)(4) |       |            |  |  |  |  |
|---|-------|------------|--|--|--|--|
| Type of Case Total Hours Total Fees   |       |            |  |  |  |  |
| Discipline cases, subdivisions (d)(1) and (d)(2)  | 2,253 | \$ 493,988 |  |  |  |  |
| Other cases, subdivisions (d)(3) and (d)(4)   | 598   | \$ 130,195 |  |  |  |  |
| All cases combined  | 2,851 | \$ 624,183 |  |  |  |  |

# APPENDIX B: FY 2020-21 Quarter Two—Published February 28, 2021

| Discipline Cases at the Office of the Attorney General Provision 6, subdivisions (b)(1) and (b)(5) |      |    |     |  |  |  |
|--|------|----|-----|--|--|--|
| Total Referrals, Active and Inactive Adverse Action Judicial Review Total                          |      |    |     |  |  |  |
| Referrals start of quarter, subdivision (b)(1)   | 152* | 12 | 164 |  |  |  |
| Referrals received during the quarter  | 55   | 1  | 56  |  |  |  |
| Referrals resolved during the quarter  | 36   | 2  | 38  |  |  |  |
| Referrals end of the quarter, subdivision (b)(5)   | 171  | 11 | 182 |  |  |  |

<sup>\*</sup> Two matters were combined in Quarter 1, reducing the referrals from 153 to 152.

| Further Investigation Requested and Received Provision 6, subdivisions (b)(2) and (b)(3) |   |  |
|--|---|--|
| Further investigation requests, subdivision (b)(2)                                       | 3 |  |
| Supplemental investigations received, subdivision (b)(3)                                 | 5 |  |

| Number of Days for Adverse Action Adjudications Provision 6, subdivision (b)(4) |         |      |      |            |        |       |
|---|---------|------|------|------------|--------|-------|
| Minimum   | Maximum | Mean | Goal | Above Goal | Median | Count |
| 63 1,483 545 365 180 481 24   |         |      |      |            |        |       |

| Number of Days from Receipt of Referral to Hearing Commenced Provision 6, subdivision (b)(6) |                                 |  |  |  |  |  |
|--|---------------------------------|--|--|--|--|--|
| Minimum  | Minimum Maximum Mean Median Cou |  |  |  |  |  |
| 277 859 531 469 7  |                                 |  |  |  |  |  |

| Hours, Fees and Costs for Adverse Action Cases Provision 6, subdivisions (c)(1), (c)(2) and (c)(3) |           |          |  |  |  |
|--|-----------|----------|--|--|--|
| For 36 adverse action cases resolved:  | Mean      | Median   |  |  |  |
| Hours per case, subdivision (c)(1)   | 52        | 37       |  |  |  |
| Fees per case, subdivision (c)(2)  | \$ 10,821 | \$ 7,854 |  |  |  |
| Costs per case, subdivision (c)(3)   | \$ 248    | \$ 0     |  |  |  |

| Total Hours and Fees – Discipline and General Litigation Cases  Provision 6, subdivisions (d)(1), (d)(2), (d)(3) and (d)(4) |             |            |  |  |  |  |
|---|-------------|------------|--|--|--|--|
| Type of Case  | Total Hours | Total Fees |  |  |  |  |
| Discipline cases, subdivisions (d)(1) and (d)(2)  | 2,209       | \$ 483,085 |  |  |  |  |
| Other cases, subdivisions (d)(3) and (d)(4)   | 66          | \$ 14,303  |  |  |  |  |
| All cases combined  | 2,275       | \$ 497,388 |  |  |  |  |

# APPENDIX C: FY 2020-21 Quarter One—Published November 30, 2020

| Discipline Cases at the Office of the Attorney General Provision 6, subdivisions (b)(1) and (b)(5) |                   |                    |       |  |  |  |
|--|-------------------|--------------------|-------|--|--|--|
| Total Referrals, Active and Inactive   | Adverse<br>Action | Judicial<br>Review | Total |  |  |  |
| Referrals start of quarter, subdivision (b)(1)   | 186               | 14                 | 200   |  |  |  |
| Referrals received during the quarter  | 18                | 2                  | 20    |  |  |  |
| Referrals resolved during the quarter  | 51                | 4                  | 55    |  |  |  |
| Referrals end of the quarter, subdivision (b)(5)   | 153               | 12                 | 165   |  |  |  |

| Further Investigation Requested and Received Provision 6, subdivisions (b)(2) and (b)(3) |   |  |  |
|--|---|--|--|
| Further investigation requests, subdivision (b)(2)                                       | 4 |  |  |
| Supplemental investigations received, subdivision (b)(3)                                 | 4 |  |  |

| Number of Days for Adverse Action Adjudications Provision 6, subdivision (b)(4) |                            |      |      |            |        |       |  |
|---|----------------------------|------|------|------------|--------|-------|--|
| Minimum   | Maximum                    | Mean | Goal | Above Goal | Median | Count |  |
| 42  | 42 651 296 365 (69) 288 39 |      |      |            |        |       |  |

| Number of Days from Receipt of Referral to Hearing Commenced Provision 6, subdivision (b)(6) |                   |      |        |       |  |  |  |
|--|-------------------|------|--------|-------|--|--|--|
| Minimum  | Maximum           | Mean | Median | Count |  |  |  |
| 238  | 238 549 387 384 6 |      |        |       |  |  |  |

| Hours, Fees and Costs for Adverse Action Cases Provision 6, subdivisions (c)(1), (c)(2) and (c)(3) |           |          |  |  |  |
|--|-----------|----------|--|--|--|
| For 51 adverse action cases resolved:  | Mean      | Median   |  |  |  |
| Hours per case, subdivision (c)(1)   | 77        | 52       |  |  |  |
| Fees per case, subdivision (c)(2)  | \$ 15,328 | \$ 9,966 |  |  |  |
| Costs per case, subdivision (c)(3)   | \$ 106    | \$ 0     |  |  |  |

| Total Hours and Fees – Discipline and General Litigation Cases<br>Provision 6, subdivisions (d)(1), (d)(2), (d)(3) and (d)(4) |             |            |  |  |  |  |
|---|-------------|------------|--|--|--|--|
| Type of Case  | Total Hours | Total Fees |  |  |  |  |
| Discipline cases, subdivisions (d)(1) and (d)(2)  | 3,112       | \$ 681,635 |  |  |  |  |
| Other cases, subdivisions (d)(3) and (d)(4)   | 104         | \$ 22,760  |  |  |  |  |
| All cases combined  | 3,216       | \$ 704,395 |  |  |  |  |

## **APPENDIX D: FISCAL YEAR 2019-20**

| Discipline Cases at the Office of the Attorney General Provision 7, subdivisions (b)(1) and (b)(5) |                   |                    |       |  |  |  |
|--|-------------------|--------------------|-------|--|--|--|
| Total Referrals, Active and Inactive   | Adverse<br>Action | Judicial<br>Review | Total |  |  |  |
| Referrals start of the year, subdivision (b)(1)  | 152               | 10                 | 162   |  |  |  |
| Referrals received during the year   | 147               | 15                 | 162   |  |  |  |
| Referrals resolved during the year   | 113               | 11                 | 124   |  |  |  |
| Referrals end of the year, subdivision (b)(5)  | 186               | 14                 | 200   |  |  |  |

| Further Investigation Requested and Received Provision 7, subdivisions (b)(2) and (b)(3) |    |  |  |  |
|--|----|--|--|--|
| Further investigation requests, subdivision (b)(2)                                       | 33 |  |  |  |
| Supplemental investigations received, subdivision (b)(3)                                 | 16 |  |  |  |

| Number of Days for Adverse Action Adjudications Provision 7, subdivision (b)(4) |  |  |  |  |  |  |
|---|--|--|--|--|--|--|
| Minimum Maximum Mean Goal Above Goal Median Count                               |  |  |  |  |  |  |
| 13 1,954 369 365 4 297 133  |  |  |  |  |  |  |

| Number of Days from Receipt of Referral to Hearing Commenced Provision 7, subdivision (b)(6) |         |      |        |       |  |
|--|---------|------|--------|-------|--|
| Minimum  | Maximum | Mean | Median | Count |  |
| 119  | 1,146   | 451  | 369    | 23    |  |

| Hours, Fees and Costs for Adverse Action Cases Provision 7, subdivisions (c)(1), (c)(2) and (c)(3) |          |         |  |  |  |  |
|--|----------|---------|--|--|--|--|
| For 236 adverse action cases resolved:   | Mean     | Median  |  |  |  |  |
| Hours per case, subdivision (c)(1)   | 85       | 47      |  |  |  |  |
| Fees per case, subdivision (c)(2)  | \$15,384 | \$8,999 |  |  |  |  |
| Costs per case, subdivision (c)(3)   | \$ 382   | \$ 0    |  |  |  |  |

| Total Hours and Fees – Discipline and General Litigation Cases  Provision 7, subdivisions (d)(1), (d)(2), (d)(3) and (d)(4) |             |             |  |  |  |  |
|---|-------------|-------------|--|--|--|--|
| Type of Case  | Total Hours | Total Fees  |  |  |  |  |
| Discipline cases, subdivisions (d)(1) and (d)(2)  | 11,909      | \$2,511,291 |  |  |  |  |
| Other cases, subdivisions (d)(3) and (d)(4)   | 385         | \$ 81,278   |  |  |  |  |
| All cases combined  | 12,294      | \$2,592,574 |  |  |  |  |

## **APPENDIX E: FISCAL YEAR 2018-19**

| Discipline Cases at the Office of the Attorney General Provision 7, subdivisions (b)(1) and (b)(5) |                   |                    |       |  |  |  |  |
|--|-------------------|--------------------|-------|--|--|--|--|
| Total Referrals, Active and Inactive   | Adverse<br>Action | Judicial<br>Review | Total |  |  |  |  |
| Referrals start of the year, subdivision (b)(1)  | 247               | 12                 | 259   |  |  |  |  |
| Referrals received during the year   | 141               | 13                 | 154   |  |  |  |  |
| Referrals resolved during the year   | 236               | 15                 | 251   |  |  |  |  |
| Referrals end of the year, subdivision (b)(5)  | 152               | 10                 | 162   |  |  |  |  |

| Further Investigation Requested and Received Provision 7, subdivisions (b)(2) and (b)(3) |    |  |  |
|--|----|--|--|
| Further investigation requests, subdivision (b)(2)                                       | 21 |  |  |
| Supplemental investigations received, subdivision (b)(3)                                 | 24 |  |  |

| Number of Days for Adverse Action Adjudications Provision 7, subdivision (b)(4) |  |  |  |  |  |  |
|---|--|--|--|--|--|--|
| Minimum Maximum Mean Goal Above Goal Median Count                               |  |  |  |  |  |  |
| 14 1,904 593 365 228 442 199  |  |  |  |  |  |  |

| Number of Days from Receipt of Referral to Hearing Commenced Provision 7, subdivision (b)(6) |         |      |        |       |  |  |
|--|---------|------|--------|-------|--|--|
| Minimum  | Maximum | Mean | Median | Count |  |  |
| 89   | 1,784   | 732  | 595    | 45    |  |  |

| Hours, Fees and Costs for Adverse Action Cases Provision 7, subdivisions (c)(1), (c)(2) and (c)(3) |          |          |  |  |  |  |
|--|----------|----------|--|--|--|--|
| For 236 adverse action cases resolved:   | Mean     | Median   |  |  |  |  |
| Hours per case, subdivision (c)(1)   | 90       | 64       |  |  |  |  |
| Fees per case, subdivision (c)(2)  | \$14,734 | \$10,600 |  |  |  |  |
| Costs per case, subdivision (c)(3)   | \$ 312   | \$ 0     |  |  |  |  |

| Total Hours and Fees – Discipline and General Litigation Cases Provision 7, subdivisions (d)(1), (d)(2), (d)(3) and (d)(4) |             |             |  |  |  |  |
|--|-------------|-------------|--|--|--|--|
| Type of Case   | Total Hours | Total Fees  |  |  |  |  |
| Discipline cases, subdivisions (d)(1) and (d)(2)   | 15,493      | \$2,582,818 |  |  |  |  |
| Other cases, subdivisions (d)(3) and (d)(4)  | 150         | \$ 25,542   |  |  |  |  |
| All cases combined   | 15,643      | \$2,608,360 |  |  |  |  |

## **APPENDIX F: FISCAL YEAR 2017-18**

| Discipline Cases at the Office of the Attorney General Provision 7, subdivisions (b)(1) and (b)(5) |                   |                    |       |  |  |  |
|--|-------------------|--------------------|-------|--|--|--|
| Total Referrals, Active and Inactive   | Adverse<br>Action | Judicial<br>Review | Total |  |  |  |
| Referrals start of the year, subdivision (b)(1)  | 304               | 9                  | 313   |  |  |  |
| Referrals received during the year   | 118               | 10                 | 128   |  |  |  |
| Referrals resolved during the year   | 175               | 7                  | 182   |  |  |  |
| Referrals end of the year, subdivision (b)(5)  | 247               | 12                 | 259   |  |  |  |

| Further Investigation Requested and Received Provision 7, subdivisions (b)(2) and (b)(3) |    |  |  |  |
|--|----|--|--|--|
| Further investigation requests, subdivision (b)(2)                                       | 52 |  |  |  |
| Supplemental investigations received, subdivision (b)(3)                                 | 44 |  |  |  |

| Number of Days for Adverse Action Adjudications Provision 7, subdivision (b)(4) |         |      |      |            |        |       |
|---|---------|------|------|------------|--------|-------|
| Minimum   | Maximum | Mean | Goal | Above Goal | Median | Count |
| 10 1,966 630 365 265 565 212  |         |      |      |            |        |       |

| Number of Days from Receipt of Referral to Hearing Commenced Provision 7, subdivision (b)(6) |         |      |        |       |  |  |
|--|---------|------|--------|-------|--|--|
| Minimum  | Maximum | Mean | Median | Count |  |  |
| 139  | 1,838   | 728  | 683    | 49    |  |  |

| Hours, Fees and Costs for Adverse Action Cases Provision 7, subdivisions (c)(1), (c)(2) and (c)(3) |          |         |  |
|--|----------|---------|--|
| For 175 adverse action cases resolved:   | Mean     | Median  |  |
| Hours per case, subdivision (c)(1)   | 84       | 54      |  |
| Fees per case, subdivision (c)(2)  | \$13,373 | \$8,935 |  |
| Costs per case, subdivision (c)(3)   | \$281    | \$0     |  |

| Total Hours and Fees – Discipline and General Litigation Cases Provision 7, subdivisions (d)(1), (d)(2), (d)(3) and (d)(4) |             |             |  |
|--|-------------|-------------|--|
| Type of Case   | Total Hours | Total Fees  |  |
| Discipline cases, subdivisions (d)(1) and (d)(2)   | 18,602      | \$3,089,148 |  |
| Other cases, subdivisions (d)(3) and (d)(4)  | 409         | \$67,734    |  |
| All cases combined   | 19,011      | \$3,156,882 |  |

#### **APPENDIX G: Provision 6 Measures Reported**

The Budget Act of 2020, Item 6360-001-0407, Provision 6 states:

- (a) The Attorney General shall submit a quarterly report to the chairpersons and vice chairpersons of the budget committees of each house of the Legislature, the Legislative Analyst's Office, and the Department of Finance concerning the status of the teacher misconduct discipline caseload and other cases being handled by the Attorney General for the Commission on Teacher Credentialing. The quarterly report shall be submitted by August 30, November 30, February 28, and May 31 of each year for the previous corresponding fiscal quarter.
- (b) Each report shall include, at a minimum, all of the following for teacher discipline matters:
  - (1) The number of matters with the Attorney General at the beginning of the reporting period.
  - (2) The number of matters for which further investigation was requested by the Attorney General.
  - (3) The number of matters for which further investigation was received by the Attorney General.
  - (4) The number of matters adjudicated by the Attorney General.
  - (5) The number of matters with the Attorney General at the end of the reporting period.
  - (6) The minimum, maximum, and median number of days from the date the Attorney General receives an accusation or statement of issues referral from the commission to the commencement of a hearing at the Office of Administrative Hearings for cases adjudicated during this period.
- (c) To determine the average cost of the Attorney General to adjudicate a case representing the commission, each report shall provide the following information for cases adjudicated in the reporting period specified in paragraph (a):
  - (1) The average and median number of hours worked by the staff of the Attorney General to adjudicate accusation and statement of issues matters.
  - (2) The average and median fees charged by the Attorney General to the commission to adjudicate accusation and statement of issues matters.
  - (3) The average and median litigation costs to adjudicate accusation and statement of issues matters.

- (d) To determine the total activities conducted by the Attorney General to represent the commission for each period, the Attorney General shall report the following:
  - (1) The total hours worked during the period by staff of the Attorney General for representation of the commission in teacher discipline matters.
  - (2) The total fees charged during the period by the Attorney General to the commission for representation in teacher discipline matters.
  - (3) The total hours worked during the period by staff of the Attorney General for representation of the commission unrelated to teacher discipline matters.
  - (4) The total fees charged during the period by the Attorney General to the commission for representation unrelated to teacher discipline matters.
- (e) This information shall be provided with the intent that recipients shall be able to determine the caseload input and output of the Attorney General in relation to representation of the commission in teacher discipline cases, especially as it relates to determining the average case processing time for accusation and statement of issues representation and adjudication, and proper funding level for handling the teacher discipline caseload and other legal work for the commission. Staff from the Attorney General shall provide timely followup information to staff from the offices identified in paragraph (a) upon request if further explanation or information is required.

#### **APPENDIX H: Summary of the Adjudication Process**

The Commission on Teacher Credentialing Committee of Credentials reviews acts or omissions of a credential holder or applicant to determine whether probable cause exists for discipline. If the committee finds probable cause and recommends discipline, the credential holder or applicant has the right to appeal the recommendation, which initiates an adjudicatory hearing under Chapter 5 (commencing with Section 11500) of Division 3 of Title 2 of the Government Code (Administrative Procedure Act). The appeal is referred to the Office of the Attorney General to be prepared for hearing.

The deputy attorney general assigned to the case reviews the evidence supplied by the Commission on Teacher Credentialing to determine its sufficiency to meet the requisite burden of proof. If the evidence is insufficient and circumstances suggest additional avenues for evidentiary development, the deputy may request further investigation from the commission's investigators and the file remains open pending its receipt. When evidence is insufficient and further investigation is not recommended, or when legal issues prevent prosecution, the Office of the Attorney General declines prosecution and the case is closed.

When sufficient evidentiary support is identified, an accusation is prepared to initiate the adjudicatory hearing against a credential holder, or statement of issues to set forth the grounds for denial of an application. The pleading is sent to the Commission on Teacher Credentialing for signature by the executive director, who is the complainant. The pleading is "filed" when the executive director signs it, and it is then returned to the Office of the Attorney General for service on the credential holder or applicant. Once served with an accusation, the credential holder must file a notice of defense within fifteen days or they will be in default. Once the notice of defense has been received in an accusation case, or the statement of issues has been served in an application denial case, a hearing is scheduled with the Office of Administrative Hearings. Many cases are resolved through settlement before hearing.

The deputy attorney general prosecutes the disciplinary case before the Office of Administrative Hearings. Upon conclusion of the hearing, the case is submitted to the administrative law judge who presides over the hearing, issues a proposed decision, and sends it to the Commission on Teacher Credentialing for its final decision.

Subdivision (b)(4) of Provision 6 requests the number of cases adjudicated by the Office of the Attorney General. "Adjudicated" means the work of the Office of the Attorney General is complete to bring the case back before the commission for its final decision.<sup>3</sup> Adjudication can occur in five ways:

- 1. Prosecution declined. Occasionally, the deputy attorney general determines that the evidence is insufficient and does not recommend further investigation, whereby prosecution is declined and the case is closed.
- 2. Withdrawal of request for hearing by respondent. Before a pleading is filed, the credential holder or applicant may withdraw the request for a hearing, thereby accepting the recommendation of the Committee of Credentials. The Commission on Teacher Credentialing then receives the recommendation of the Committee of Credentials for its ultimate decision.
- 3. Default. If a credential holder does not submit a timely notice of defense, the deputy attorney general prepares a default decision, which is sent to the commission for its final decision.
- 4. Settlement. The executive director may authorize a consent determination based on terms sufficient to provide for protection of the public, schoolchildren, and the profession, which will be presented to the Committee of Credentials for its recommendation and then to the commission for its final decision.
- 5. Hearing submitted. Upon completion of the adjudicatory hearing, the case is submitted to the administrative law judge, who prepares a proposed decision and sends it to the Commission on Teacher Credentialing for its final decision.

Even after the commission's decision is issued, it may not be final. The respondent may exercise the right to petition for reconsideration, and if granted by the commission the decision is reconsidered. This can also happen if the commission decides a case based on the default of the respondent who fails to file a notice of defense or appear at a duly noticed hearing. The commission can vacate the default decision and additional proceedings are then conducted to ultimately decide the case. Each of these "post-submission" events will lengthen case processing time and require further adjudication of the case.

Cases that have been adjudicated remain open at the Office of the Attorney General until the final decision is issued by the commission and the decision becomes effective. This concludes the case, except for any judicial review in superior court and ensuing appeal seeking to overturn the commission's discipline decision. The commission generally meets six times per year, during which discipline cases are considered and final decisions made. It can therefore take two to three months after adjudication before final resolution of a discipline case. The following diagram outlines the adjudication process.

<sup>&</sup>lt;sup>3</sup> When prosecution is declined, the case is not submitted to the commission for decision, and is closed.

# Flowchart - Adjudication Process

