

C A L I F O R N I A DEPARTMENT OF JUSTICE

Racial and Identity Profiling Act- 2025 Report Preliminary Stop Data Overview

Scope of Presentation

 Results reflect an initial summary of the ongoing analyses for 2023 data

- Presentation Goals:
 - Provide a first look at 2023 RIPA data
 - Preliminary look at youth and policing data
 - Point toward areas that warrant deeper investigation



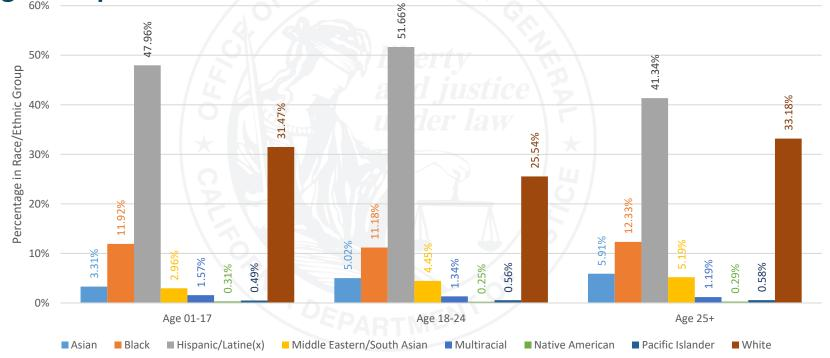
Preliminary Stop Data Overview

- 539 agencies reported a total of 4,721,135 stops in 2023, 823,773 stops of persons age 1-24.
- Summary of Demographic Data Collected and Analyzed:
 - Race or Ethnicity
 - Gender
 - Sexual Orientation
 - Age
 - English Fluency
 - Disability



RIPA 2025 Report - Preliminary Stop Data Overview: Demographics

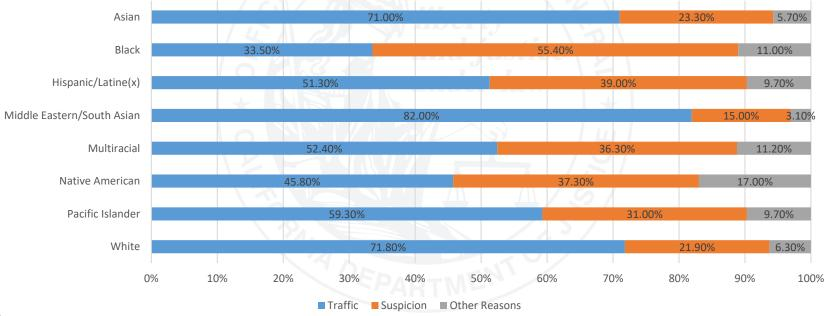
Youth Focus: Percentage of Persons in Race or Ethnic Group by Age Group





Youth Focus: Reason for Stop

Stops of Persons Age 17 and Under

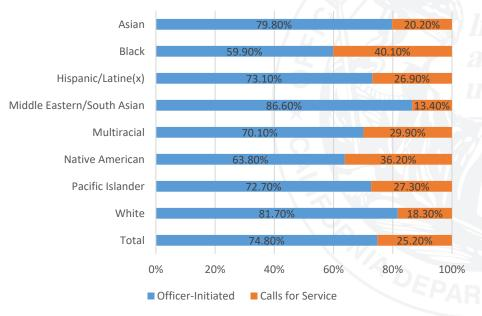




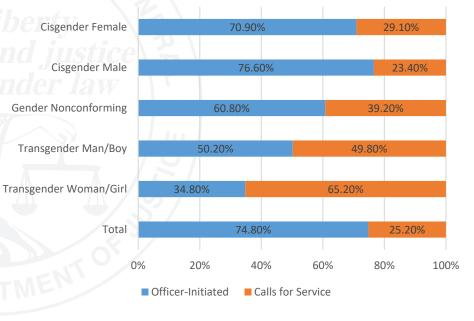
RIPA 2025 Report - Preliminary Stop Data Overview: Calls for Service

Youth Focus: Calls for Service

Stops of Persons Age 17 and Under

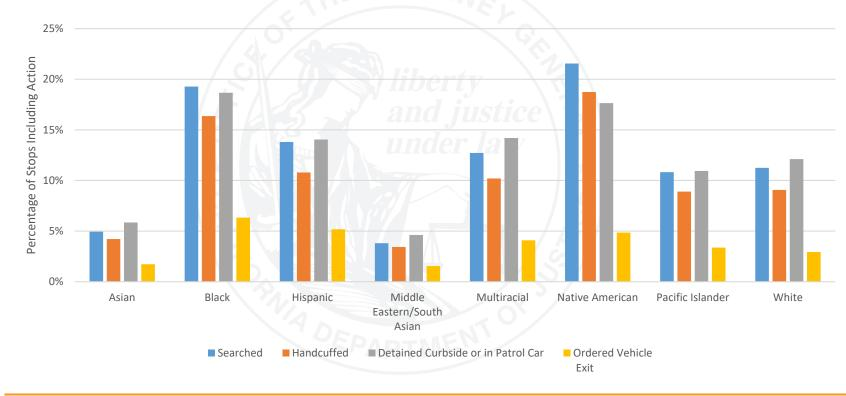


Stops of Persons Age 17 and Under



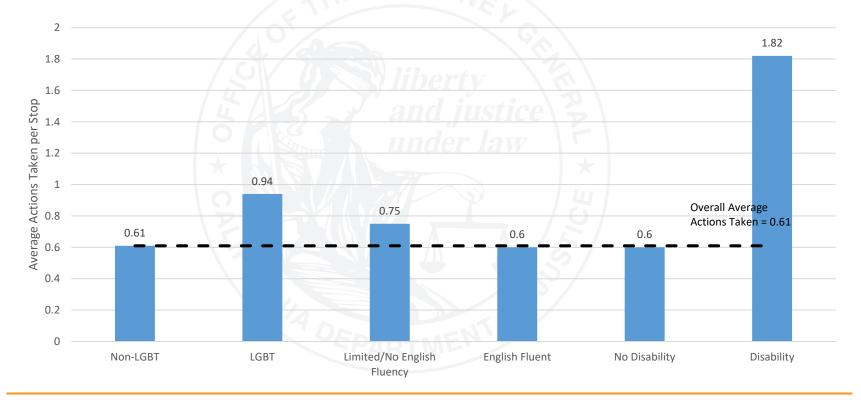


Overall: Actions Taken During Stops



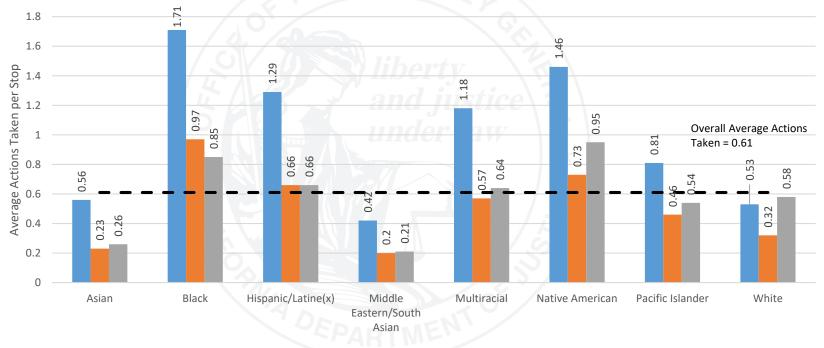


Overall: Actions Taken During Stops





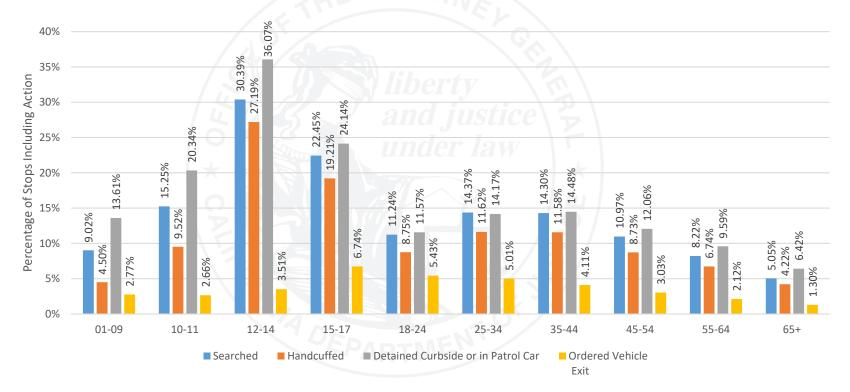
Youth Focus: Actions Taken During Stops



■ Age 17 and Under ■ Age 18-24 ■ Age 25 and Older

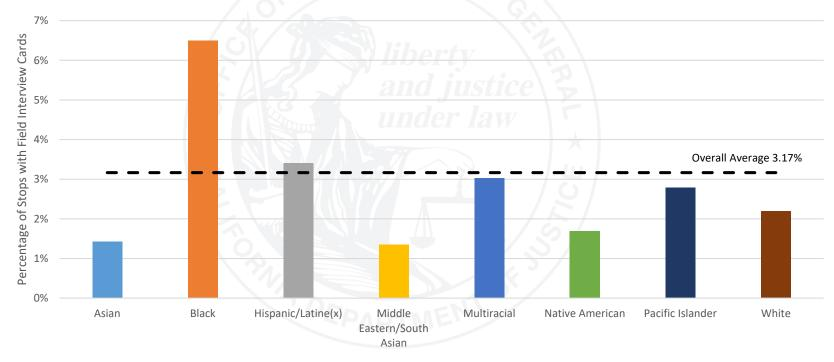


Youth Focus: Actions Taken During Stops



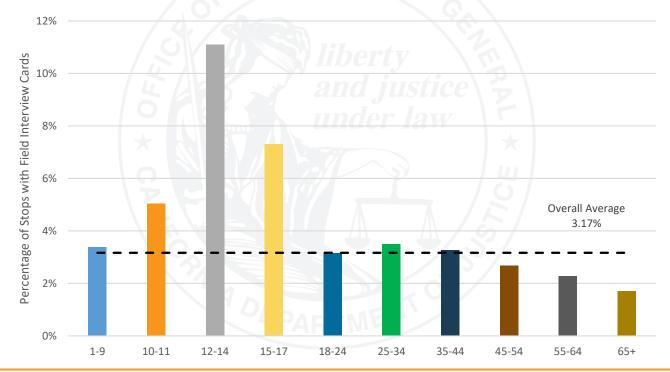


Overall Result of Stop: Percent of Stops with Field Interview Cards by Race and Ethnicity



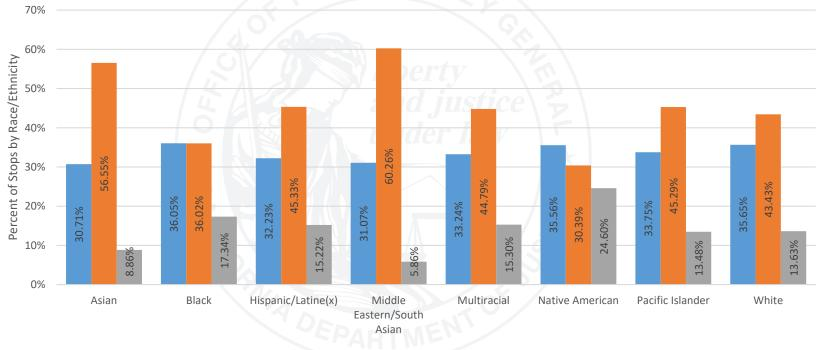


Youth Focused Result of Stop: Percent of Stops with Field Interview Cards by Age Group





Overall: Most Frequent Results of Stop by Race and Ethnicity

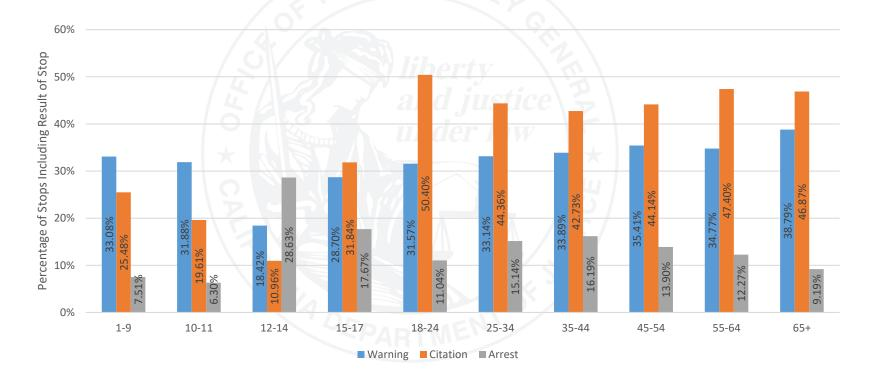


■ Warning ■ Citation ■ Arrest



RIPA 2025 Report - Preliminary Stop Data Overview: Result of Stop

Youth Focus: Result of Stop





Planned Analyses for 2025 RIPA Board Report

Stop Data Section

- Result of Stop: Field Interview Cards
- Continue Refining Existing Analyses
 - Intersectionality
 - Additional Age Categories
- Tests for Racial and Ethnic Disparities
- Search Discovery Rates by Subject Demographics
 - Intersectional
- Use of Force

Statutorily Mandated Tables and Appendices

Policy Section - Youth Focused Analyses

- Age-Based Disparities
- Intersectional Disparities
- Residential Population Comparison
- Regional Analysis
- Actions During Stop
 - Handcuffing of Minors/Youth
 - Use of Force
 - Searches
- Duration of Stop
- Result of Stop
- Charge Type (Loitering, Trespass, Vandalism, Pedestrian, Bike, Disturbing the Peace, etc.)
- Calls for Service v. Officer Initiated Stops

